Deloitte.



Energy and resources Quarterly update

Q4 2019

Deloitte Corporate Finance LLC | www.investmentbanking.deloitte.com

Energy sector trends

Renewable energy lagging global demand¹

According to the International Energy Agency, while growth in renewables is forecasted to continue, the pace is not expected to be fast enough to offset the effects of economic and population growth. Global oil output is expected to continue to rise over the next decade, but slow markedly after 2025. By 2030, oil demand growth is expected to flatten due to rising fuel efficiency and a transition 4

to electric vehicles.

China showing renewed interest in coal³



At the United Nations Climate Summit from December 2nd to December 13th, 2019, world leaders shifted their attention to China, the world's top emitter of greenhouse gases. In light of its slowest economic growth level in 25 years (6 percent), policy makers are doubling down on support for coal and other heavy industries. Recent satellite images suggest that China is planning to complete a 148 gigawatt coal plant – nearly equal to the entire coal-power capacity of the European Union.

Solar and wind power growing rapidly in the US²

According to projections from the Institute for Energy Economic and Financial Analysis, in 2021 the US is expected to generate more power from renewable energy than from coal. In 2020, US power plants are expected to consume less coal than at any point since 1978, dropping coal's market share to below 22 percent. The shift comes as US power companies rapidly retire old coal plants and replace them

with wind and solar energy farms.

Crude prices rise late in 2019⁴

Crude prices rose to above \$60 a barrel in December, rallying over 10 percent, primarily driven by a Saudi-led effort among OPEC, Russia, and other allies, known as OPEC+, to scale back output. The rally was also supported by the easing of the US - China trade war, which has weighed on the global economy and energy demand. The US crude benchmark began 2019 at just \$45 per barrel. Despite the rally, a sizable global oil supply has kept prices low compared to historical levels.

In the news

December 4th, 2019⁵ – The Public Utilities Commission of Nevada accepted the utility NV Energy's plan to add approximately 1.2 gigawatts of solar and 590 megawatts of batteries, highlighting a push by many Western utilities to deepen their renewables reach. The massive solar procurement includes Quinbrook and Arevia's newly approved Gemini project (690 megawatts), 8Minute's South Bighorn project (300 megawatts), and EDF's Arrow Canyon project (200 megawatts). All three projects will come with four hours of energy storage capacity to shift hundreds of megawatts of power from peak midday to later in the afternoon or the evening. NV Energy provides 81% of Nevada's electricity and is seeking to double its renewable energy capacity between 2018 and 2023.

November 21th, 20196 - New Jersey's Governor, Phil Murphy, signed an executive order to increase the state's target for offshore wind generated energy from 3,500 megawatts by 2030 to 7,500 megawatts by 2035. 7,500 megawatts will provide enough electricity to power more than 3.2 million homes and meet fifty percent of New Jersey's electric power need. Other states, such as Maryland, are approving off-shore wind projects as well. Maryland plans to install a 120 megawatt offshore wind energy facility, which is planning to be commissioned in 2022.

Deloitte



- Energy trends
- Economic outlook
- Industry analysis
- Select M&A transactions
- Appendix

This update will focus on news and trends in the following areas:

- Coal energy production
- Renewable energy
- Power and utilities

Who we are

Deloitte Corporate Finance LLC is a leading global middle market M&A adviser. The firm's professionals have extensive knowledge within various sectors of the Energy space.

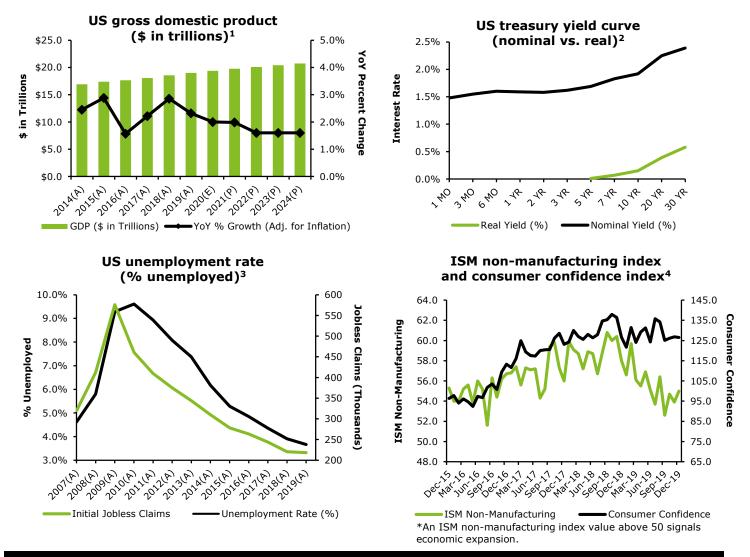
Contacts

Keith Adams Managing Director keadams@deloitte.com +1 (404) 631-3455

Eric Andreozzi

Managing Director eandreozzi@deloitte.com +1 (704) 333-0518

Macroeconomic outlook

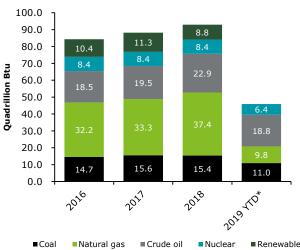


Energy sector outlook



Brent, WTI, and natural gas prices

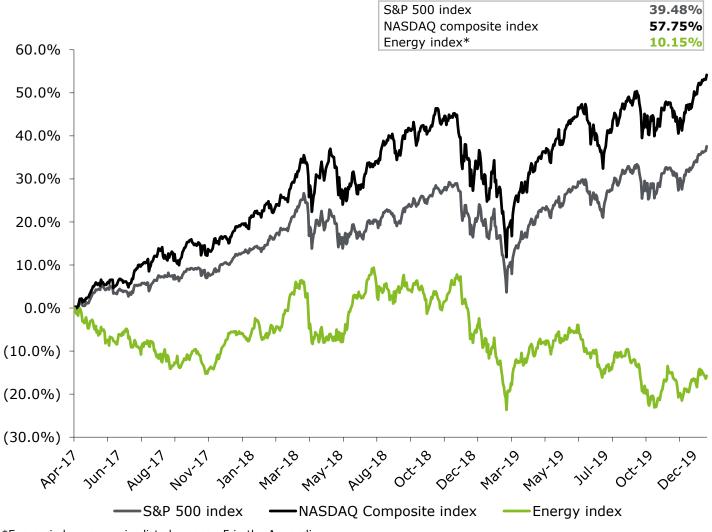
US energy production by source⁶



Energy sector breakdown and trading statistics¹

							Last twelve months		NTM
Sector	Number of companies	% of 52 week high	Median revenue CAGR (3 Yr)	Median LTM EBITDA	Median EBITDA Margin	Median enterprise value	EV/ Revenue	EV/ EBITDA	EV/ EBITDA
(\$ in Millions)									
Oil and gas, general (13)	13	82.5%	12.4%	\$3,730.0	16.0%	\$30,736.9	1.4x	8.6x	6.6x
Power & utilities (18)	18	95.6	4.0	3,490.7	31.6	43,262.1	4.6	13.6	11.9
Renewable energy (13)	13	89.1	4.0	77.9	27.5	3,682.6	3.7	15.1	11.4
Nuclear (3)	3	97.5	7.2	512.1	17.8	7,080.0	2.8	13.3	12.7
Energy index	47	91.9%	5.3%	\$2,128.0	28.6%	\$25,797.5	3.7x	12.9x	11.1x

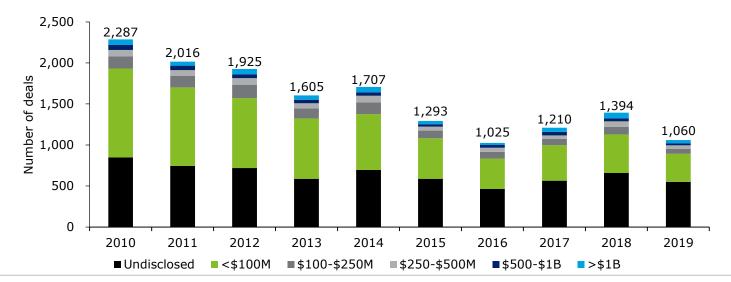
Public comparables three-year stock market performance²



*Energy index companies listed on page 5 in the Appendix.

	Recent	energy M&A transactions ¹		
Close Date	Target/Acquiror	Target Business Description	Enterprise Value (EV)	EV/ EBITDA
Pending	Tong Petrotech Corp. GTJA Innovation Investment Co., Ltd.; Guojun Juntong Xian High-Tech Private Equity	Tong Petrotech Corp., together with its subsidiaries, researches, develops, manufactures, sells, and services perforation technology services to oilfield customers.	2,666.4	8.8 x
	Investment Fund			
Pending	Shanxi Meijin Energy Co.,Ltd. Fuzhou Economic and Technological Developmen Zone Shenggan Chuangying Equity Investment Partnership	Manufactures and sells coking coal. t	33,282.8	10.4
Pending	Caltex Australia Limited Alimentation Couche-Tard Inc.	Engages in purchasing, refining, distributing, selling, and suppling petroleum products in Australia, New Zealand, and Singapore.	10,791.6	13.6
Pending	DOF Subsea AS DOF ASA	DOF Subsea AS, together with its subsidiaries, provides subsea services to the oil and gas industry.	9,654.0	8.8
Pending	Amerisur Resources plc GeoPark Colombia S.A.	Engages in the exploration and production of oil and gas assets.	219.7	8.0
Pending	Kuzbasskaya Toplivnaya Company Kilton Overseas Limited	Kuzbasskaya Toplivnaya Company, together with its subsidiaries, engages in the extraction and production of thermal coal.	26,221.4	6.2
Pending	Huadian Coal Industry Group Co.,Ltd. China Huadian Corporation Ltd.	Mines, processes, and transports coal.	49,830.5	6.9
12/18/2019	SLOVNAFT, a.s. MOL Magyar Olaj- es Gazipari Nyilvanosan Mukodo Reszvenytarsasag	SLOVNAFT, a.s., together with its subsidiaries, processes crude oil.	1,744.7	7.0
11/13/2019	Universal Coal Plc	Universal Coal Plc, a coal mining company, engages in acquisition, exploration, development, and commercialization of coal projects in the Republic of South Africa.	213.0	2.3

Annual energy M&A transaction volume²



Deloitte.

www.investmentbanking.deloitte.com | Page 4

Appendix

Public comparables analysis¹

	% of 52		Revenue CAGR	LTM	EBITDA	Enterprise Value	Last twelve months	
		LTM					EV/	EV/
Company (Ticker) (\$ in Millions)	week high	Revenue	(3 Yr)	EBITDA	Margin	("EV") ⁽¹⁾	Revenue	EBITDA
<u>Dil and gas, general (13)</u>								
Chevron Corporation (NYSE:CVX)	90.9	145,629.0	12.9	31,133.0	21.4	246,801.1	1.7	7.9
ConocoPhillips Company (NYSE:COP)	91.1	35,483.0	15.5	14,315.0	40.3	77,231.1	2.2	5.4
Devon Energy Corporation (NYSE:DVN)	73.3	9,506.0	(2.3)	3,730.0	39.2	12,923.8	1.4	3.5
Diamond Offshore Drilling, Inc. (NYSE:DO)	52.5	902.3	(18.8)	82.0	9.1	2,827.0	3.1	34.5
DCP Midstream, LP (NYSE:DCP)	71.6	8,179.0	15.5	799.0	9.8	11,900.0	1.5	14.9
Exxon Mobil Corporation (NYSE:XOM)	82.5	260,812.0	9.6	32,862.0	12.6	350,061.2	1.3	10.7
Halliburton Company (NYSE:HAL)	72.0	23,153.0	11.0	3,714.0	16.0	30,736.9	1.3	8.3
Hess Corporation (NYSE:HES)	93.2	6,287.0	9.9	2,717.0	43.2	27,935.9	4.4	10.3
Marathon Petroleum Corporation (NYSE:MPC)	85.3	125,366.0	32.1	9,641.0	7.7	78,460.6	0.6	8.1
Phillips 66 (NYSE:PSX)	88.2	107,266.0	15.8	6,204.0	5.8	59,970.9	0.6	9.7
Southwestern Energy Company (NYSE:SWN)	41.6	3,468.0	12.4	1,285.0	37.1	3,506.8	1.0	2.7
Transocean Ltd. (NYSE:RIG)	63.4	3,044.0	(12.9)	964.0	31.7	11,922.0	3.9	12.4
Valero Energy Corporation (NYSE:VLO)	93.2	103,682.0	15.1	5,648.0	5.4	48,744.3	0.5	8.6
Median	82.5 %	\$23,153.0	12.4 %	\$3,730.0	16.0 %	\$30,736.9	1.4 x	8.6
Mean	76.8 %	\$64,059.8	8.9 %	\$8,699.5	21.5 %	\$74,078.6	1.8 x	10.5
Power & utilities (18)	<i></i>		(0.11.5)	10 5		100		
Ameren Corporation (NYSE:AEE)	95.6 %	\$5,744.0	(0.4) %	\$2,332.0	40.6 %	\$28,790.3	5.0 x	12.3
ALLETE, Inc. (NYSE:ALE)	91.2	1,384.2	0.1	399.8	28.9	5,755.0	4.2	14.4
American Electric Power Company, Inc. (NYSE:AEP	98.3	15,746.5	(1.0)	5,249.4	33.3	76,280.6	4.8	14.5
Avangrid, Inc. (NYSE:AGR)	95.6	6,394.0	4.0	1,829.2	28.6	23,659.1	3.7	12.9
Black Hills Corporation (NYSE:BKH)	95.6	1,758.4	7.2	600.1	34.1	8,276.2	4.7	13.8
CenterPoint Energy, Inc. (NYSE:CNP)	84.8	12,107.0	18.7	2,531.0	20.9	28,832.9	2.4	11.4
Consolidated Edison, Inc. (NYSE:ED)	92.1	12,572.0	1.4	4,161.0	33.1	50,912.1	4.0	12.2
Dominion Energy, Inc. (NYSE:D)	97.0	15,458.0	11.3	6,682.0	43.2	111,602.8	7.2	16.7
DTE Energy Company (NYSE:DTE)	96.5	13,271.0	9.0	2,578.0	19.4	40,909.9	3.1	15.9
Duke Energy Corporation (NYSE:DUK)	93.4	24,686.0	5.5	10,767.0	43.6	131,118.0	5.3	12.2
Entergy Corporation (NYSE:ETR)	99.0	10,928.8	0.7	3,322.4	30.4	43,170.8	4.0	13.0
Eversource Energy (NYSE:ES)	98.9	8,511.0	4.1	2,690.8	31.6	43,353.5	5.1	16.1
Exelon Corporation (NasdaqGS:EXC)	89.3	34,911.0	5.0	9,507.0	27.2	84,857.7	2.4	8.9
PG&E Corporation (NYSE:PCG)	47.9	16,474.0	(1.3)	4,306.0	26.1	29,538.6	1.8	6.9
Sempra Energy (NYSE:SRE)	97.6	12,297.0	7.1	4,344.0	35.3	73,605.2	6.0	16.9
The Southern Company (NYSE:SO)	99.5 95.3	21,842.0	6.1	8,733.0	40.0	117,106.3	5.4 5.5	13.4 17.5
WEC Energy Group, Inc. (NYSE:WEC) Xcel Energy Inc. (NasdaqGS:XEL)	95.8 95.8	7,652.4 11,611.0	1.3 1.9	2,399.6 3,659.0	31.4 31.5	41,982.3 52,859.5	5.5 4.6	17.5
					D4 C 0/			10.6
Median Mean	95.6 % 92.4 %	\$12,202.0 \$12,963.8	4.0 % 4.5 %	\$3,490.7 \$4,227.3	31.6 % 32.2 %	\$43,262.1 \$55,145.0	4.6 x 4.4 x	13.6 13.5
	52.4 70	\$12,903.0	4.3 %	9 7 ,227.3	52.2 70	\$33,143.0	× ד.ד	13.5
Renewable energy (13)								
Ballard Power Systems Inc. (TSX:BLDP)	90.5 %	\$92.9	7.6 %	(\$21.4)	NM %	\$2,144.7	23.1 x	NM
Brookfield Renewable Partners L.P. (TSX:BEP.UN)	93.3	3,034.0	10.1	1,924.0	63.4	34,282.3	11.3	17.8
Canadian Solar Inc. (NasdaqGS:CSIQ)	90.4	3,181.9	(1.3)	433.2	13.6	2,764.9	0.9	6.4
Enphase Energy, Inc. (NasdaqGM:ENPH)	84.2	506.6	19.4	77.9	15.4	3,682.6	7.3	47.3
First Solar, Inc. (NasdaqGS:FSLR)	84.3	2,355.0	(12.5)	158.6	6.7	5,157.0	2.2	32.5
Avangrid, Inc. (NYSE:AGR)	95.6	6,394.0	4.0	1,829.2	28.6	23,659.1	3.7	12.9
Macquarie Infrastructure Corporation (NYSE:MIC)	99.1	1,740.5	2.5	534.6	30.7	6,482.0	3.7	12.1
Ormat Technologies, Inc. (NYSE:ORA)	96.6	744.1	3.7	344.0	46.2	5,191.8	7.0	15.1
ReneSola Ltd (NYSE:SOL)	65.2	98.2	(53.8)	27.0	27.5	240.4	2.4	8.9
Renewable Energy Group, Inc. (NasdaqGS:REGI)	89.1	2,143.0	4.7	(5.0)	NM	1,180.3	0.6	NM
SunPower Corporation (NasdaqGS:SPWR)	53.7	1,717.3	(3.5)	(155.2)	NM	2,232.8	1.3	NM
Sunrun Inc. (NasdaqGS:RUN)	71.7	854.8	25.4	4.4	0.5	4,585.5	5.4	1030.7
Vivint Solar, Inc. (NYSE:VSLR)	83.6	327.4	44.1	(86.9)	NM	2,461.3	7.5	NM
Median	89.1 %	\$1,717.3	4.0 %	\$77.9	27.5 %	\$3,682.6	3.7 x	15.1
Mean	84.4 %	\$1,783.8	3.9 %	\$389.6	25.9 %	\$7,235.8	5.9 x	131.5
Nuel(2)								
Nuclear (3) BWX Technologies, Inc. (NYSE:BWXT)	97.5 %	\$1,871.7	7.4 %	\$333.4	17.8 %	\$7,080.0	3.8 x	21.2
Curtiss-Wright Corporation (NYSE:CW)	98.6	2,480.8	5.2	\$333.4 512.1	20.6	6,825.0	2.8	13.3
Huntington Ingalls Industries, Inc. (NYSE:HII)	96.7	2,480.8 8,686.0	7.2	976.0	11.2	12,965.2	2.8	13.3
Median	97.5 %	\$2,480.8	7.2 %	\$512.1	17.8 %	\$7,080.0	2.8 x	13.3
Mean	97.6 %	\$4,346.2	6.6 %	\$607.1	16.6 %	\$8,956.7	2.7 x	15.9

Sources cited

Page 1:

- Stevens, Pippa. "Global energy demand means the world will keep burning fossil fuels, Internation Energy Agency warns" CNBC, 12 Nov. 2019, https://www.cnbc.com/2019/11/12/global-energy-demand-will-keep-world-burningfossil-fuels-agency-says.html. Accessed January 14, 2020.
- 2. Egan, Matt. "Solar, wind and hydro power could soon surpass coal." CNN, 26 Nov. 2019, https://www.cnn.com/2019/11/26/business/renewable-energy-coal/index.html. Accessed January 14, 2020.
- Larson, Christina. "As World Leaders Meet to Fight Climate Change, China Adds Coal Plants and Cuts Renewable Funds." Fortune, 2 Dec. 2019, https://fortune.com/2019/12/02/china-coal-plants-renewable-energy-fundscop25/. Accessed January 14, 2020.
- Blum, Jordan. "Crude's late year rally masks difficult 2019 for oil industry." Houston Chronicle, 31 December 2019, https://www.houstonchronicle.com/business/energy/article/Crude-s-late-year-rally-masks-difficult-2019-14942101.php. Accessed January 14, 2020.
- John, Jeff. "NV Energy Gets Green Light for Massive Solar-Battery Projects" Greentech Media, 05 Dec. 2019, blogs.wsj.com/moneybeat/2019/10/14/russia-and-saudi-arabia-talk-oil-as-demand-worries-mount-energyjournal/. Accessed January 14, 2020.
- Frangoul, Anmar. "New Jersey ramps up targets as it looks to go big on offshore wind energy." CNBC, 21 Nov. 2019, https://www.cnbc.com/2019/11/21/new-jersey-ramps-up-targets-looks-to-go-big-on-offshore-windenergy.html. Accessed January 14, 2020.

Page 2:

- 1. US Bureau of Economic Analysis. Accessed January 14, 2020. Data as of December 31, 2019.
- 2. US Department of the Treasury. Accessed January 14, 2020. Data as of December 31, 2019.
- 3. US Bureau of Labor Statistics. Accessed January 14, 2020. Data as of December 31, 2019.
- 4. S&P Capital IQ. Accessed January 14, 2019. Data as of December 31, 2019.
- 5. Federal Reserve Economic Data. Accessed January 14, 2019. Data as of December 31, 2019.
- 6. US Energy Information Administration. Accessed January 14, 2020. Data as of December 31, 2019.

Page 3:

1. S&P Capital IQ. January 14, 2020. Data as of December 31, 2019.

2. Ibid.

<u>Page 4:</u>

1. S&P Capital IQ. January 14, 2020. Data as of December 31, 2019.

2. Ibid.

<u>Page 5:</u>

1. S&P Capital IQ. January 14, 2020. Data as of December 31, 2019.

Deloitte Corporate Finance LLC (DCF)

DCF provides deal execution and lead financial advisory services to large corporate, middle market, private equity and venture capital firms. DCF and its affiliates maintain a presence in key US financial centers.

For additional information or to find out more about how DCF can assist the deal initiation and execution process, please contact one of our DCF managing directors:

Phil Colaco CFO philcolaco@deloitte.com +1 704 333 0533

Jonathan Adams ionadams@deloitte.com +1 214 840 1779

Keith Adams keadams@deloitte.com +1 404 631 3455

Eric Andreozzi eandreozzi@deloitte.com +1 704 333 0518

Tony Blanchard anblanchard@deloitte.com sgisby@deloitte.com +1 313 396 3738

Doug Bolt dbolt@deloitte.com +1 704 731 7219

Nick Cirignano nicirignano@deloitte.com +1 212 436 3273

John Deering jdeering@deloitte.com +1 704 333 0574

Lorin DeMordaunt Idemordaunt@deloitte.com bynelson@deloitte.com +1 704 333 0591

Will Frame wframe@deloitte.com +1 312 486 4458

Simon Gisby +1 212 436 2495

Bill Kerkam wkerkam@deloitte.com +1 980 312 3613

Jamie Lewin jlewin@deloitte.com +1 214 840 7057

James Miller jamesmiller5@deloitte.com rorivera@deloitte.com +1 704 731 8230

Byron Nelson +1 469 417 2462

Jonathan Ohm johm@deloitte.com +1 212 436 2287

Lou Paone lpaone@deloitte.com +1 704 731 7202

Garret Poston gposton@deloitte.com +1 213 593 4544

Matt Preece mpreece@deloitte.com +1 704 731 7186

Ron Rivera +1 404 631 3710

Tom Spivey tspivey@deloitte.com +1 214 840 7014

Charlie Welch charliewelch@deloitte.com +1 704 731 7201

Vijay Balasubramanian vbalasubramanian@deloitte.com +1 212 313 1723

Deloitte Corporate Finance business development group:

Brad Heston Senior Vice President bheston@deloitte.com +1 404 631 3839

John Lindsey Senior Vice President ilindsey@deloitte.com +1 469 417 2147

Bill Pucci

Senior Vice President wpucci@deloitte.com +1 973 602 4542

www.investmentbanking.deloitte.com

Deloitte.

This newsletter is a periodic compilation of certain completed and announced merger and acquisition activity. Information contained in this newsletter should not be construed as a recommendation to sell or a recommendation to buy any security. Any reference to or omission of any reference to any company in this newsletter shall not be construed as a recommendation to sell, buy or take any other action with respect to any security of any such company. We are not soliciting any action with respect to any security or company based on this newsletter. This newsletter is published solely for the general information of clients and friends of Deloitte Corporate Finance LLC. It does not take into account the particular investment objectives, financial situation, or needs of individual recipients. Certain transactions, including those involving early stage companies, give rise to substantial risk and are not suitable for all investors. This newsletter is based on information that we consider reliable, but we do not represent that it is accurate or complete, and it should not be relied upon as such. Prediction of future events is inherently subject to both known risks, uncertainties and other factors that may cause actual results to vary materially. We are under no obligation to update the information contained in this newsletter. We and our affiliates and related entities, partners, principals, directors, and employees, including persons involved in the preparation or issuance of this newsletter, may from time to time have "long" and "short" positions in, and buy or sell, the securities, or derivatives (including options) thereof, of companies mentioned herein. The companies mentioned in this newsletter may be: (i) investment banking clients of Deloitte Corporate Finance LLC; or (ii) clients of Deloitte Financial Advisory Services LLP and its related entities. The decision to include any company for mention or discussion in this newsletter is wholly unrelated to any audit or other services that Deloitte Corporate Finance LLC may provide or to any audit services or any services that any of its affiliates or related entities may provide to such company. No part of this newsletter may be copied or duplicated in any form by any means, or redistributed without the prior written consent of Deloitte Corporate Finance IIC.

About Deloitte Corporate Finance LLC

Deloitte Corporate Finance LLC (DCF), a broker-dealer registered with the U.S. Securities and Exchange Commission (SEC) and member of the <u>Financial Industry Regulatory Authority (FINRA)</u> and the <u>Securities Investor Protection Corporation (SIPC)</u>, is an indirect wholly-owned subsidiary of Deloitte Financial Advisory Services LLP and affiliate of Deloitte Transactions and Business Analytics LLP. Investment banking or other services that would require registration as a broker-dealer with the SEC and membership in FINRA would be provided exclusively by DCF. For more information, visit <u>www.investmentbanking.deloitte.com</u>. Please see <u>www.deloitte.com/us/about</u> for a detailed description of the legal structure of Deloitte LLP and its subsidiaries. Certain services may not be available to attest clients under the rules and regulations of public accounting.

Copyright © 2020 Deloitte Development LLC. All rights reserved.