Deloitte.



Energy and resources quarterly update

Q1 2021

Energy sector trends

Proposal to Mitigate Climate Change¹

On Wednesday, March 31st, President Joe Biden introduced a large proposal to build clean energy infrastructure, totaling \$2 trillion. It included \$174 billion in spending to help the electric vehicle market and shift away from fossil fuel powered cars. It also included \$35 billion for R&D in carbon capture and storage, hydrogen, and offshore wind. To fund the majority of the proposal, he plans to increase the corporate tax rate from 21% to 28%.

Net-Zero by 2050, Increasing Global Clean Energy Market²

The U.S. is planning to be carbon neutral by 2050. U.S. Energy Secretary Jennifer Granholm says this will help produce a global clean energy market worth \$23 trillion. Net-zero does not mean the elimination of fossil fuels, but the off-setting of those emissions. The International Energy Agency says that oil and gas will still make up 46% of the global energy portfolio in 2040.

In this update

- Energy trends
- Economic outlook
- Industry analysis
- Select M&A transactions
- Appendix

This update will focus on news and trends in the following areas:

- Climate change mitigation
- Carbon neutral plans
- New electricity generation
- Oil production

Solar to account for largest share of new capacity³

According to the U.S. Energy
Information Administration's (EIA) latest inventory of electricity generators, developers and power plant owners plan for 39.7 gigawatts (GW) of new electricity generating capacity to start commercial operation in 2021. Solar is expected to account for the largest share of new capacity at 39%, followed by wind at 31%. About 3% of the new capacity is expected to come from the new nuclear reactor at the Vogtle power plant in Georgia.

Oil Production Steady⁴

In March, OPEC+ decided to stick with current oil production quotas for April, with some exceptions. This was a surprise for many equity analysts, as Brent Crude jumped almost 5 percent when the news broke. Some analysts say Saudi Arabia could end up squeezing an oil market in which thirst for oil could recover faster than anticipated. Prince Abdulaziz bin Salman, the Saudi oil minister, would like to see more concrete evidence of an economic recovery before increasing oil supply.

In the news

1

February 15, 2021⁵ – Power outages occurred in Texas due to a strong winter storm. Some blamed the power outages on a failure of green energy, but wind and solar generate about 21 percent of the state's electrical power. Natural gas provides about half of the state's electricity and is in higher demand during the winter season. Natural gas power plants and green energy output were reduced as severe wind and snow damaged equipment, froze wind turbines, and covered solar panels. Texas' energy grid is independent of the east and west portions of the U.S. grid. Many believe this is one of the reasons that there was not a sufficient emergency plan for extreme weather in place.

March 31, 2021⁶ – OPEC and Russia reached a deal that Russia would increase production by 130,000 barrels a day, while Kazakhstan would increase by 20,000. These were exceptions to OPEC's decision to stick with current oil production quotas. Russia has been pushing the hardest for output increases. The group is still not satisfied, but they are showing some unity with the deal. In January, Saudi Arabia voluntarily cut production by one million to about 8.1 million, and the cut was supposed to end in April. However, Saudi Arabia said it would continue this cut for at least another month.

Who we are

Deloitte Corporate Finance LLC is a leading global middle market M&A adviser. Our professionals have extensive knowledge within various sectors of the Energy space.

Contacts

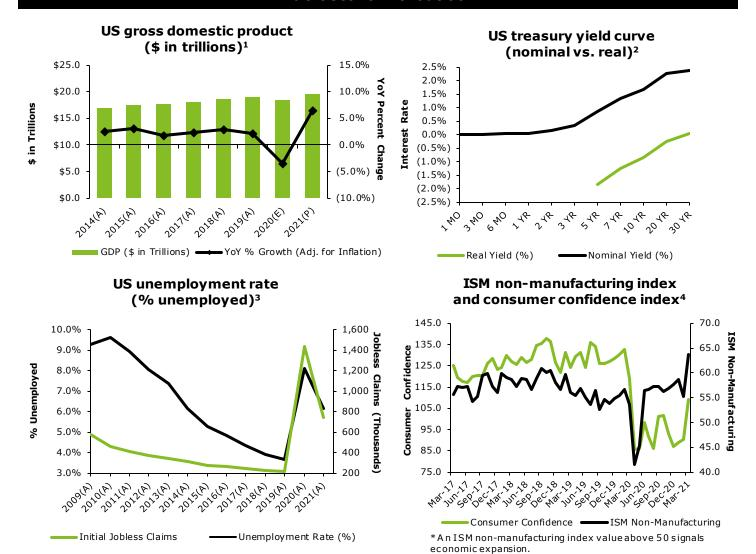
Keith Adams, CFA

Managing Director keadams@deloitte.com +1 (404) 631-3455

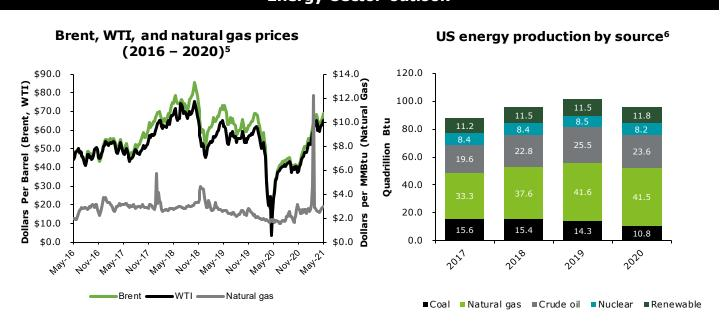
Eric Andreozzi

Managing Director eandreozzi@deloitte.com +1 (704) 333-0518

Macroeconomic outlook



Energy sector outlook



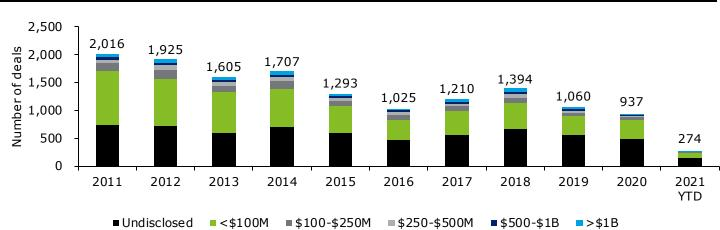
Energy sector breakdown and trading statistics1

							Last twelve months		NTM
Sector	Number of companies	% of 52 week high	Median revenue CAGR (3 Yr)	Median LTM EBITDA	Median EBITDA Margin	Median enterprise value	EV/ Revenue	EV/ EBITDA	EV/ EBITDA
(\$ in Millions)									
Oil and gas, general (13)	13	92.4%	(9.9)%	\$1,381.0	12.9%	\$32,536.8	2.2x	18.8x	9.0x
Power & utilities (18)	18	94.2	0.4	4,073.8	35.4	49,922.3	5.0	13.6	11.7
Renewable energy (12)	12	50.2	0.2	196.6	20.0	4,435.7	6.0	14.2	11.5
Nuclear (3)	3	94.7	7.1	503.9	19.3	7,006.9	2.6	12.3	12.2
Energy index	46	92.0%	(0.4)%	\$1,883.0	27.6%	\$29,725.9	4.1x	14.2x	11.2x

Public comparable three-year stock market performance² S&P 500 index 53.88% NASDAQ composite index 92.82% NYSE Energy index (24.83%)120.0% 100.0% 80.0% 60.0% 40.0% 20.0% 0.0% (20.0%)(40.0%)(60.0%)(80.0%)-S&P 500 Index -NYSE Energy Index -NASDAQ Composite Index

Recent energy M&A transactions ¹									
Close Date	Target/Acquiror	Target Business Description	Enterprise Value (EV) (\$ in Millions)	EV/ EBITDA					
Pending	Inter Pipeline Ltd. Brookfield Infrastructure Partners L.P.	Engaged in the petroleum transportation and storage, and natural gas liquids (NGL) processing businesses in Canada and Europe.	\$11,543.7	14.5 x					
Pending	Tervita Corporation Secure Energy Services Inc.	Operates as an environmentally focused waste service provider in Canada and the United States.	1,077.0	6.7					
5/4/2021	ADES International Holding PLC The Public Investment Fund of The Kingdom of Saudi Arabia	Provides oil and gas drilling and production services in Egypt, Algeria, Kuwait, and the Kingdom of Saudi Arabia.	1,203.7	6.5					
4/15/2021	New Fortress Energy Inc. Golar LNG Partners LP	Operates as an integrated gas-to-power infrastructure company, providing energy and development services to end-users worldwide.	1,732.1	8.4					
4/13/2021	Pinnacle Renewable Energy Inc. Drax Group plc	Manufactures, distributes, and sells industrial wood pellets for industrial electrical power generation and home heating consumption in North America, Asia, and Europe.	758.1	15.0					
4/6/2021	PT Golden Energy Mines Tbk Ascend Capital Advisors (S) Pte. Ltd.	Engages in the development of oil and natural gas properties in Canada.	1,060.5	7.2					
3/30/2021	CSI Compressco LP	Owns and operates a fleet of liquefied gas carriers worldwide.	732.7	6.8					





*2021 YTD through March 2021.

Spartan Energy Partners, LP

Appendix

Public comparable analysis¹

Mark et data as of 05/17/21								
							Last twelve	e months_
			Revenue					
Company (Ticker)	% of 52 week high	LTM Revenue	CAGR (3 Yr)	LTM EBITDA	EBITDA Margin	Enterprise Value ("EV")	EV/ Revenue	EV/ EBITDA
(\$ in Millions)	weekingii	Revenue	(311)	LBIIDA	Margin	value (LV)	Revenue	LDITUA
Oil and gas, general (13)								
Chevron Corporation (NYSE:CVX)	98.0 %	\$95,842.0	(10.5) %	\$12,934.0	13.5 %	\$253,025.2	2.6 x	19.6 x
ConocoPhillips (NYSE:COP)	95.4	22,772.0	(9.9)	5,960.0	26.2	90,199.1	4.0	15.1
Devon Energy Corporation (NYSE:DVN) Diamond Offshore Drilling, Inc.	99.4 16.7	5,365.0 598.4	(13.0) (24.2)	930.0 (28.9)	17.3 NM	24,413.5 148.5	4.6 0.2	26.3 NM
DCP Midstream, LP (NYSE:DCP)	97.2	7,328.0	(5.2)	479.0	6.5	11,994.3	1.6	25.0
Exxon Mobil Corporation (NYSE:XOM)	97.1	182,075.0	(9.6)	17,901.0	9.8	330,217.8	1.8	18.4
Halliburton Company (NYSE:HAL)	96.1	12,859.0	(16.5)	1,381.0	10.7	29,330.5	2.3	21.2
Hess Corporation (NYSE:HES)	99.9	5,092.0	(2.1)	2,580.0	50.7	34,670.1	6.8	13.4
Marathon Petroleum Corporation (NYSE:MPC)	99.3	70,458.0	(3.2)	3,979.0	5.6	81,376.0	1.2	20.5
Phillips 66 (NYSE:PSX)	97.9	64,935.0	(11.3)	(1,090.0)	NM	55,387.8	0.9	NM
Southwestern Energy Company (NYSE:SWN)	99.4	2,788.0	(5.2)	359.0	12.9	6,827.4	2.4	19.0
Transocean Ltd. (NYSE:RIG) Valero Energy Corporation (NYSE:VLO)	87.1 96.7	3,046.0 59,067.0	4.3 (14.0)	1,271.0 2,421.0	41.7 4.1	9,144.5 46,699.0	3.0 0.8	7.2 19.3
valeto Energy corporation (WTSE.VEO)	50.7	33,007.0	(14.0)	2,421.0	7.1	40,055.0	0.0	15.5
Median	97.2 %	\$12,859.0	(9.9) %	\$1,381.0	12.9 %	\$34,670.1	2.3 x	19.3 x
Mean	90.8 %	\$40,940.4	(9.3) %	\$3,775.1	18.1 %	\$74,879.5	2.5 x	18.6 x
								,
Power & utilities (18)								
Ameren Corporation (NYSE:AEE)	96.0 %	\$5,661.0	(1.8) %	\$2,571.0	45.4 %	\$33,860.1	6.0 x	13.2 x
ALLETE, Inc. (NYSE:ALE)	96.0	1,196.7	(5.4)	362.2	30.3	5,974.8	5.0	16.5
American Electric Power Company, Inc. (NasdaqGS: Avangrid, Inc. (NYSE:AGR)	90.7 91.7	15,452.1 6,497.0	(0.2) 2.3	5,763.7 1,883.0	37.3 29.0	78,737.7 26,723.8	5.1 4.1	13.7 14.2
Black Hills Corporation (NYSE:BKH)	92.6	1,793.3	1.6	640.6	35.7	8,591.4	4.1	13.4
CenterPoint Energy, Inc. (NYSE:CNP)	98.6	7,798.0	(8.1)	2,333.0	29.9	31,700.8	4.1	13.6
Consolidated Edison, Inc. (NYSE:ED)	93.8	12,689.0	1.4	4,500.0	35.5	52,054.7	4.1	11.6
Dominion Energy, Inc. (NYSE:D)	88.9	14,104.0	3.6	6,412.0	45.5	103,619.7	7.3	16.2
DTE Energy Company (NYSE:DTE)	96.8	12,933.0	(0.5)	3,094.0	23.9	46,517.0	3.6	15.0
Duke Energy Corporation (NYSE:DUK)	94.9	23,654.0	(0.0)	11,183.0	47.3	147,611.5	6.2	13.2
Entergy Corporation (NYSE:ETR)	93.1	10,531.3	(2.1)	3,855.7	36.6	45,417.5	4.3	11.8
Eversource Energy (NYSE:ES)	87.0	9,356.5	5.6	3,114.0	33.3	47,378.0	5.1	15.2
Exelon Corporation (NasdaqGS:EXC) PG&E Corporation (NYSE:PCG)	97.3 81.3	34,182.0 18,879.0	(0.3) 3.7	8,612.0 5,965.0	25.2 31.6	86,497.8 63,991.4	2.5 3.4	10.0 10.7
Sempra Energy (NYSE:SRE)	97.9	11,600.0	2.7	4,390.0	37.8	68,765.7	5.9	15.7
The Southern Company (NYSE:SO)	96.3	21,267.0	(3.5)	9,556.0	44.9	124,575.1	5.9	13.0
WEC Energy Group, Inc. (NYSE:WEC)	89.6	7,824.5	0.8	2,767.6	35.4	45,070.6	5.8	16.3
Xcel Energy Inc. (NasdaqGS:XEL)	92.6	12,256.0	2.4	4,292.0	35.0	61,517.0	5.0	14.3
Marking a	02.4.0/	\$11.020.0	0.4.0/	\$4.072.0	25.4.0/	*40.716.4	F.O	12.6 **
Median	93.4 %	\$11,928.0	0.4 %	\$4,073.8	35.4 %		5.0 x	13.6 x
Mean	93.1 %	\$12,648.6	0.1 %	\$4,516.4	35.5 %	\$59,922.5	4.9 x	13.8 x
Renewable energy (13)								
Array Technologies, Inc. (NasdaqGM:ARRY)	26.0	680.9	0.0	61.6	9.0	2,198.8	3.2	35.7
Avangrid, Inc. (NYSE:AGR)	91.7	6,497.0	2.3	1,883.0	29.0	26,723.8	4.1	14.2
Ballard Power Systems Inc. (TSX:BLDP)	32.0 %	\$97.6	(6.3) %	(\$39.8)	NM %	\$2,943.0	30.1 x	NM x
Brookfield Renewable Partners L.P. (TSX:BEP.UN)	70.1	3,801.0	11.5	2,266.0	59.6	50,569.9	13.3	22.3
Canadian Solar Inc. (NasdaqGS:CSIQ)	53.6	3,476.5	0.8	440.5	12.7	3,427.8	1.0	7.8
Enphase Energy, Inc. (NasdaqGM:ENPH)	51.7	870.6	42.4	223.6	25.7	15,601.4	17.9	69.8
First Solar, Inc. (NasdaqGS:FSLR)	63.6	2,982.6	4.5	700.9 136.7	23.5 16.5	6,524.6	2.2 5.0	9.3 30.1
Macquarie Infrastructure Corporation (NYSE:MIC) Ormat Technologies, Inc. (NYSE:ORA)	85.8 50.7	826.7 679.6	(21.1) (0.4)	353.5	52.0	4,109.9 4,851.9	7.1	13.7
ReneSola Ltd (NYSE:SOL)	20.5	73.5	(10.6)	0.0	0.1	631.8	8.6	NM
Renewable Energy Group, Inc. (NasdaqGS:REGI)	53.9	2,203.9	(3.1)	169.6	7.7	2,478.3	1.1	14.6
Shoals Technologies Group, Inc. (NasdaqGM:SHLS)	49.2	180.4	0.0	50.0	27.7	3,817.3	21.2	76.3
SunPower Corporation (NasdaqGS:SPWR)	38.2	1,140.7	(15.0)	34.9	3.1	3,972.2	3.5	113.9
Sunrun Inc. (NasdaqGS:RUN)	39.6	1,046.3	22.3	(243.5)	NM	14,574.0	13.9	NM
Median	51.2 %	\$958.4	0.0 %	\$153.2	20.0 %	\$4,041.1	6.1 x	22.3 x
	51.9 %							
Mean	51.9 %	\$1,754.1	2.0 %	\$431.2	22.2 %	\$10,173.2	9.4 x	37.1 x
Nuclear (3)								
BWX Technologies, Inc. (NYSE:BWXT)	93.8 %	\$2,109.6	7.1 %	\$406.8	19.3 %	\$7,087.7	3.4 x	17.4 x
Curtiss-Wright Corporation (NYSE:CW)	95.7	2,387.2	1.3	503.9	21.1	6,265.1	2.6	12.4
Huntington Ingalls Industries, Inc. (NYSE:HII)	96.9	9,376.0	7.3	1,083.0	11.6	10,164.0	1.1	9.4
Median	95.7 %	\$2,387.2	7.1 %	\$503.9	19.3 %		2.6 x	12.4 x
Mean	95.5 %	\$4,624.2	5.2 %	\$664.6	17.3 %	\$7,838.9	2.4 x	13.1 x

Sources cited

Page 1:

- Newburger, Emma. "Here's how Biden's \$2 trillion infrastructure plan addresses climate change." CNBC, 31 Mar. 2021, https://www.cnbc.com/2021/03/31/biden-infrastructure-plan-spending-on-climate-change-clean-energy.html.
- 2. Silverstein, Ken. "Oil And Gas Will Not Be Left Out Of The Energy Transition To Net-Zero, Biden Team Emphasizes." Forbes, 3 Mar. 2021, https://www.forbes.com/sites/kensilverstein/2021/03/03/oil-and-gas-will-not-be-left-out-of-the-energy-transition-to-net-zero-biden-team-emphasizes/?sh=15ecc4f047a7.
- 3. US Energy Information Administration. "Renewables account for most new U.S. electricity generating capacity in 2021." US Energy Information Administration, US Energy Information Administration, 11 Jan. 2021, https://www.eia.gov/todayinenergy/detail.php?id=46416.
- 4. Reed, Stanley. "OPEC and Russia Agree to Keep a Lid on Oil Production, Sending Prices Higher." The New York Times, 4 Mar. 2021, https://www.nytimes.com/2021/03/04/business/opec-russia-oil-production.html.
- 5. Collier, Kevin. "Why Texas' energy grid is unable to handle the winter storms." The New York Times, 16 Feb. 2021, https://www.nbcnews.com/news/weather/why-texas-energy-grid-unable-handle-winter-storms-n1258049.
- 6. Reed, Stanley. "OPEC and Russia Agree to Keep a Lid on Oil Production, Sending Prices Higher." The New York Times, 4 Mar. 2021, https://www.nytimes.com/2021/03/04/business/opec-russia-oil-production.html

Page 2:

- 1. US Bureau of Economic Analysis. Accessed May 14, 2021. Data as of March 31, 2021.
- 2. US Department of the Treasury. Accessed May 14, 2021. Data as of March 31, 2021.
- 3. US Bureau of Labor Statistics. Accessed May 14, 2021. Data as of March 31, 2021.
- 4. S&P Capital IQ. Accessed May 14, 2021. Data as of March 31, 2021.
- 5. Federal Reserve Economic Data. Accessed May 14, 2021. Data as of March 31, 2021.
- 6. US Energy Information Administration. Accessed May 14, 2021. Data as of March 31, 2021.

Page 3:

- 1. S&P Capital IQ. May 14, 2021. Data as of May 17, 2021.
- 2. S&P Capital IQ. May 14, 2021. Data as of March 31, 2021.

Page 4:

- 1. S&P Capital IQ. May 14, 2021. Data as of March 31, 2021.
- 2. Ibid.

<u>Page 5:</u>

1. S&P Capital IQ. May 14, 2021. Data as of May 14, 2021.

Deloitte Corporate Finance LLC (DCF)

DCF provides deal execution and lead financial advisory services to large corporate, middle market, private equity and venture capital firms. DCF and its affiliates maintain a presence in key US financial centers.

For additional information or to find out more about how DCF can assist the deal initiation and execution process, please contact one of our DCF managing directors:

Phil Colaco

Keith Adams

+1 404 631 3455

CFO

philcolaco@deloitte.com +1 704 333 0533

keadams@deloitte.com

Tom Spivey

+1 214 840 7014

John Deering

jdeering@deloitte.com +1 704 333 0574

Eric Andreozzi eandreozzi@deloitte.com Idemordaunt@deloitte.combynelson@deloitte.com +1 704 333 0518

Tony Blanchard

+1 313 396 3738

Doug Bolt

dbolt@deloitte.com +1 704 731 7219

Matt Preece

mpreece@deloitte.com +1 704 731 7186

tspivey@deloitte.com

Lorin DeMordaunt

+1 704 333 0591

Will Frame

anblanchard@deloitte.com wframe@deloitte.com +1 312 486 4458

Simon Gisby

sgisby@deloitte.com +1 212 436 2495

Bill Kerkam

wkerkam@deloitte.com +1 980 312 3613

Jamie Lewin

ilewin@deloitte.com +1 214 840 7057

James Miller

jamesmiller5@deloitte.com

+1 704 731 8230

Byron Nelson

+1 469 417 2462

Lou Paone

lpaone@deloitte.com +1 704 731 7202

Garret Poston

gposton@deloitte.com +1 213 593 4544

Deloitte Corporate Finance business development group:

Brad Heston

Senior Vice President bheston@deloitte.com +1 404 631 3839

John Lindsey

Senior Vice President ilindsey@deloitte.com +1 469 417 2147

Bill Pucci

Senior Vice President wpucci@deloitte.com +1 973 602 4542

www.investmentbanking.deloitte.com

Deloitte.

This newsletter is a periodic compilation of certain completed and announced merger and acquisition activity. Information contained in this newsletter should not be construed as a recommendation to sell or a recommendation to buy any security. Any reference to or omission of any reference to any company in this newsletter shall not be construed as a recommendation to sell, buy or take any other action with respect to any security of any such company. We are not soliciting any action with respect to any security or company based on this newsletter. This newsletter is published solely for the general information of clients and friends of Deloitte Corporate Finance LLC. It does not take into account the particular investment objectives, financial situation, or needs of individual recipients. Certain transactions, including those involving early stage companies, give rise to substantial risk and are not suitable for all investors. This newsletter is based on information that we consider reliable, but we do not represent that it is accurate or complete, and it should not be relied upon as such. Prediction of future events is inherently subject to both known risks, uncertainties and other factors that may cause actual results to vary materially. We are under no obligation to update the information contained in this newsletter. We and our affiliates and related entities, partners, principals, directors, and employees, including persons involved in the preparation or issuance of this newsletter, may from time to time have "long" and "short" positions in, and buy or sell, the securities, or derivatives (including options) thereof, of companies mentioned herein. The companies mentioned in this newsletter may be: (i) investment banking clients of Deloitte Corporate Finance LLC; or (ii) clients of Deloitte Financial Advisory Services LLP and its related entities. The decision to include any company for mention or discussion in this newsletter is wholly unrelated to any audit or other services that Deloitte Corporate Finance LLC may provide or to any audit services or any services that any of its affiliates or related entities may provide to such company. No part of this newsletter may be copied or duplicated in any form by any means, or redistributed without the prior written consent of Deloitte Corporate Finance LLC.

About Deloitte Corporate Finance LLC

Deloitte Corporate Finance LLC (DCF), a broker-dealer registered with the US Securities and Exchange Commission (SEC) and member of the Financial Industry Regulatory Authority (FINRA) and the Securities Investor Protection Corporation (SIPC), is an indirect wholly-owned subsidiary of Deloitte Financial Advisory Services LLP and affiliate of Deloitte Transactions and Business Analytics LLP. Investment banking or other services that would require registration as a broker-dealer with the SEC and membership in FINRA would be provided exclusively by DCF. For more information, visit www.investmentbanking.deloitte.com. Please see www.deloitte.com/us/about for a detailed description of the legal structure of Deloitte LLP and its subsidiaries. Certain services may not be available to attest clients under the rules and regulations of public accounting.

Copyright © 2021 Deloitte Development LLC. All rights reserved.