Deloitte.



Life sciences and health care quarterly update

Q2 2020 Deloitte Corporate Finance LLC www.investmentbanking.deloitte.com



MAKING AN IMPACT THAT MATTERS Since (843)

The Race for COVID-19 treatment may transform the R&D process in Biopharma⁽¹⁾



A new industry norm for R&D

Research and development (R&D) for the biopharma industry is undoubtedly a long and expensive process. However, over the past few months, the industry has shifted into high-gear in order to develop treatments and potential vaccines capable of combatting COVID-19. While clinical cycle-times for infectious disease treatments typically average five or six years, some companies are predicting COVID-19 vaccines may be available for use by early 2021 – much more expedited from the industry norm. This accelerated process, if adopted systematically, could potentially lead to productivity improvements across all therapy areas long after this crisis passes.

Collaboration among the health ecosystem⁽¹⁾



"It takes a village" to bring new drugs to market

Collaboration among the R&D ecosystem has occurred at unprecedented levels across the entire industry over the past few months. R&D executives from several biopharma companies have been meeting regularly to determine how to effectively leverage their resources. Even competing companies have been joining forces to utilize their relative strengths to develop a treatment for the disease. Public health agencies are also bringing stakeholders together through the use of master protocols. Master protocols are "adaptive, collaborative studies that allow for simultaneous evaluation of multiple treatments and questions for individuals who have specific diseases or disease subtypes within the same trial structure." Researchers believe these master protocols have benefits to both patients and the industry, including:

Patient centric Patients are enrolled in one trial, screened once, and automatically matched to the trial arm most beneficial to them.	Top expertise Leading research and clinical experts are brought together to establish protocols and share learnings.	Reduced cost and cycle time Shared infrastructure and resources can lead to a 13-18 percent improvement in cycle time and cost savings of 12-15 percent.	L S N s
Drug combinations The protocol design enables easy comparisons of multiple drug combinations.	Rolling and unbiased data analysis Data is analyzed by an independent statistical working group capable of sharing results with any arm.		+ C N d

Key partnerships⁽²⁾



Gavi, the vaccine alliance (Gavi) and the coalition for epidemic preparedness innovations (CEPI) In response to COVID-19, Gavi and CEPI, two global health partnerships, are working with several companies to develop a vaccine. For example, on June 4, AstraZeneca announced a \$750 million agreement with Gavi and CEPI to support the manufacturing, procurement, and distribution of 300 million doses of a vaccine, beginning by the end of the year.

Biomedical advanced research and development authority (BARDA)

BARDA, part of the Office of the Assistant Secretary for Preparedness and Response (ASPR) at the Department of Health and Human Services (HHS), is partnering with various life sciences companies to combat COVID-19. For example, Johnson and Johnson's Janssen Pharmaceutical expanded its coronavirus vaccine research program through a collaboration with BARDA.

Accelerating COVID-19 therapeutic interventions and vaccines (ACTIV)

ACTIV is a public-private initiative organized by the National Institutes of Health and the Foundation for the NIH. ACTIV's partners, including over 18 leading biopharma companies, US federal agencies, and the European Medicines Agency, are developing an international strategic response to COVID-19.

In this update

• COVID-19 has impacted the process for bringing new vaccines and treatments to market

Also:

- Selected Recent Life Sciences and Health Care (LSHC) M&A Transactions
- LSHC Sector Breakdown and Analysis
- Selected Macroeconomic and Sector Data

Who we are

Deloitte Corporate Finance LLC (DCF) is a leading global middle market M&A advisor. DCF's professionals have extensive knowledge of and experience in the Life Sciences and Health Care space.

LSHC Contacts

Simon Gisby Managing Director sgisby@deloitte.com +1 (212) 436-2495

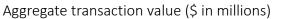
Doug Bolt

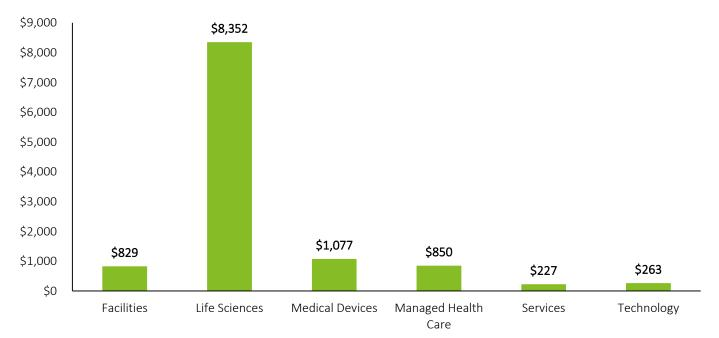
Managing Director dbolt@deloitte.com +1 (704) 731-7219

LSHC COVID-19 and CARES Act Updates

 To be included in Deloitte's next COVID-19 or CARES Act update email or call, email Eric Steinberg or Hugh Shepard at esteinberg@deloitte.com or hushepard@deloitte.com

Q2 2020 US LSHC M&A aggregate transaction value ⁽¹⁾⁽ⁱ⁾





Q2 2020 US LSHC M&A activity deal list $^{(2)(i)}$

Date announced	Status	Sub-sector	Target	Buyer	Size (\$MM) transaction
9-Apr-20	Closed	Medical Devices	Celsee, Inc.	Bio-Rad Laboratories, Inc. (NYSE:BIO)	\$160.0
9-Apr-20	Announced	Facilities	St. Francis Medical Center Inc.	Prime Healthcare Services, Inc.	350.0
15-Apr-20	Closed	Facilities	Portfolio of Three Skilled Nursing Properties in Delaware	Comprehensive Care Capital	67.0
27-Apr-20	Closed	Facilities	AseraCare Hospice	Amedisys Hospice, L.L.C.	235.0
29-Apr-20	Closed	Medical Devices	Breethe, Inc.	Abiomed, Inc. (NasdaqGS:ABMD)	110.0
30-Apr-20	Announced	Managed Health Care	Magellan Complete Care Business of Magellan Health, Inc.	Molina Healthcare, Inc. (NYSE:MOH)	850.0
4-May-20	Closed	Life Sciences	Stemline Therapeutics, Inc.	Berlin-Chemie AG	678.2
4-May-20	Closed	Technology	Connected Analytics Business of Change Healthcare, Inc.	Kaufman, Hall & Associates, Inc.	55.0
5-May-20	Closed	Life Sciences	Portola Pharmaceuticals, Inc.	Alexion Pharmaceuticals, Inc. (NasdaqGS:ALXN)	1,760.9
6-May-20	Closed	Services	American Anesthesiology, Inc.	NAPA Management Services Corporation	50.0
6-May-20	Closed	Life Sciences	Censa Pharmaceuticals Inc.	PTC Therapeutics, Inc. (NasdaqGS:PTCT)	538.4
6-May-20	Announced	Life Sciences	Tetraphase Pharmaceuticals, Inc. (NasdaqGS:TTPH)	La Jolla Pharmaceutical Company (NasdaqCM:LJPC) 54.7
7-May-20	Closed	Services	National MedTrans Network Inc.	LogistiCare Solutions, LLC	80.0
7-May-20	Closed	Facilities	Buena Vida Continuing Care and Rehabilitation Center	TL Management; Fortis Business Holdings, LLC	58.8

Q2 2020 US LSHC M&A activity deal list $^{(1)\,(i)}$



Date announced	Status	Sub-sector	Target	Buyer	Size (\$MM) transaction
11-May-20	Closed	Medical Devices	TearLab Corporation	Accelmed Fund	39.4
12-May-20	Closed	Facilities	Parkland Commons Senior Living Facility	Kayne Anderson Capital Advisors, L.P.	55.7
12-May-20	Announced	Life Sciences	PureKana, LLC	AF1 Capital Corp. (TSXV:AFC.P)	68.9
19-May-20	Announced	Life Sciences	Salzman Group, Inc.	Kalytera Therapeutics, Inc. (TSXV:KLY)	34.7
19-May-20	Closed	Life Sciences	Substantially all the assets of GenCanna Global USA, Inc.	MGG Investment Group, LP	77.0
25-May-20	Announced	Life Sciences	Altum Pharmaceuticals Inc.	BetterLife Pharma Inc. (OTCPK:BETR.D)	36.1
26-May-20	Closed	Medical Devices	High Standard Health Care Ltd.	Global Care Capital Inc. (CNSX:HLTH)	79.8
26-May-20	Closed	Medical Devices	Solara Medical Supplies, LLC	AdaptHealth, LLC	427.6
26-May-20	Closed	Medical Devices	ActivStyle, Inc.	AdaptHealth Corp. (NasdaqCM:AHCO)	62.0
26-May-20	Announced	Life Sciences	Tetra Therapeutics Inc.	Shionogi & Co., Ltd. (TSE:4507)	500.0
27-May-20	Announced	Medical Devices	Apteryx Imaging Inc. (TSXV:XRAY)	Planet DDS, Inc.	30.3
29-May-20	Announced	Medical Devices	UrSure, Inc	OraSure Technologies, Inc. (NasdaqGS:OSUR)	31.0
1-Jun-20	Closed	Medical Devices	Clarion Medical Technologies Inc.	Richards Packaging Income Fund (TSX:RPI.UN)	47.3
1-Jun-20	Closed	Technology	PDX, Inc./National Health Information Network, Inc	Change Healthcare Inc. (NasdaqGS:CHNG)	208.0
3-Jun-20	Closed	Facilities	Northampton Hospital Company, LLC	Saint Lukes Hospital of Bethlehem, Pennsylvania	62.0
5-Jun-20	Closed	Life Sciences	Engage Therapeutics, Inc.	UCB SA (ENXTBR:UCB)	270.0
9-Jun-20	Closed	Life Sciences	UAS Laboratories, Inc.	Chr. Hansen Holding A/S (CPSE:CHR)	530.0
11-Jun-20	Announced	Life Sciences	Corvidia Therapeutics, Inc.	Novo Nordisk A/S (CPSE:NOVO B)	2,100.0
22-Jun-20	Announced	Life Sciences	Pennsylvania Medical Solutions, LLC	Jushi Inc	37.1
22-Jun-20	Closed	Medical Devices	Substantially All Assets of Artegraft, Inc.	LeMaitre Vascular, Inc. (NasdaqGM:LMAT)	90.0
22-Jun-20	Announced	Life Sciences	ArcherDx, Inc.	Invitae Corporation (NYSE:NVTA)	1,391.5
23-Jun-20	Announced	Life Sciences	Pionyr Immunotherapeutics Inc.	Gilead Sciences, Inc. (NasdaqGS:GILD)	275.0
29-Jun-20	Announced	Services	RareGen, LLC	Liquidia Technologies, Inc. (NasdaqCM:LQDA)	96.7

LSHC sector breakdown: financial detail ⁽¹⁾



				LTM			EV/LTM	
				LIW		LV		
	Enterprise value (\$MM)	Three-year revenue CAGR	Revenue (\$MM)	EBITDA (\$MM)	EBITDA margin	Revenue	EBITDA	
Assisted Living / Long-Term Care (4)								
Brookdale Senior Living Inc. (NYSE:BKD)	\$5,898.5	(7.4) %	\$3,333.2	\$478.8	14.4 %	1.8 x	12.3 x	
The Ensign Group, Inc. (NasdaqGS:ENSG)	3,658.8	7.9	2,154.8	207.0	9.6	1.7	17.7	
National HealthCare Corporation (AMEX:NHC)	1,045.2	2.4	1,004.2	95.0	9.5	1.0	11.0	
Capital Senior Living Corporation (NYSE:CSU)	956.4	(1.3)	434.8	41.5	9.5	2.2	23.0	
Median		0.5 %			9.6 %	1.7 x	15.0 x	
Hospitals (4)								
HCA Healthcare, Inc. (NYSE:HCA)	\$71,751.5	7.3 %	\$51,680.0	\$9,477.0	18.3 %	1.4 x	7.6 x	
Tenet Healthcare Corporation (NYSE:THC)	16,976.5	(1.6)	18,454.0	2,812.0	15.2	0.9	6.0	
Community Health Systems, Inc. (NYSE:CYH)	14,376.5	(10.5)	12,859.0	1,306.0	10.2	1.1	11.0	
Universal Health Services, Inc. (NYSE:UHS)	12,449.2	4.7	11,403.5	1,704.5	14.9	1.1	7.3	
Median		1.5 %			15.1 %	1.1 x	7.4 x	
Psychiatric and Behavioral Health (1)								
Acadia Healthcare Company, Inc. (NasdaqGS:ACHC)	\$6,080.2	2.9 %	\$3,129.7	\$566.5	18.1 %	1.9 x	10.7 x	
Median		2.9 %			18.1 %	1.9 x	10.7 x	
Rehabilitation Facilities (3)								
Encompass Health Corporation (NYSE:EHC)	\$10,030.2	7.9 %	\$4,663.0	\$913.0	19.6 %	2.2 x	11.0 x	
Select Medical Holdings Corporation (NYSE:SEM)	6,595.1	9.4	5,543.9	701.0	12.6	1.2	9.4	
U.S. Physical Therapy, Inc. (NYSE:USPH)	1,152.1	9.2	473.4	70.1	14.8	2.4	16.4	
Median		9.2 %			14.8 %	2.2 x	11.0 x	
Surgery Centers (1)								
Surgery Partners, Inc. (NasdaqGS:SGRY)	\$3,615.8	17.7 %	\$1,855.6	\$321.1	17.3 %	1.9 x	11.3 x	
Median		17.7 %			17.3 %	1.9 x	11.3 x	
Clinical Laboratories (3)								
Laboratory Corporation of America Holdings (NYSE:LH)	\$25,293.3	6.6 %	\$11,587.4	\$1,881.0	16.2 %	2.2 x	13.4 x	
Quest Diagnostics Incorporated (NYSE:DGX)	20,788.0	0.8	7,657.0	1,478.0	19.3	2.7	14.1	
Chemed Corporation (NYSE:CHE)	7,760.7	7.8	1,992.3	339.2	17.0	3.9	22.9	
Median		6.6 %			17.0 %	2.7 x	14.1 x	
Diagnostic Imaging (1)								
RadNet, Inc. (NasdaqGM:RDNT)	\$1,964.4	9.1 %	\$1,164.2	\$140.1	12.0 %	1.7 x	14.0 x	
Median		9.1 %			12.0 %	1.7 x	14.0 x	
Dialysis Services (3)								
Fresenius SE & Co. KGaA (XTRA:FRE)	\$51,096.0	5.4 %	\$36,049.0	\$6,067.0	16.8 %	1.4 x	8.4 x	
DaVita Inc. (NYSE:DVA)	20,618.1	5.6	11,486.6	2,445.5	21.3	1.8	8.4	
American Renal Associates Holdings, Inc. (NYSE:ARA)	940.7	3.0	823.9	116.3	14.1	1.1	8.1	
Median		5.4 %			16.8 %	1.4 x	8.4 x	
Home Care / Hospice (3)								
Amedisys, Inc. (NasdagGS:AMED)	\$7,111.9	11.3	1,980.0	200.4	10.1	3.6	NM	
LHC Group, Inc. (NasdagGS:LHCG)	6,217.7	31.2	2,090.5	175.9	8.4	3.0	NM	
Addus HomeCare Corporation (NasdaqGS:ADUS)	1,205.1	16.7	598.1	42.1	7.0	2.0	28.6	
Median	,							

LSHC sector breakdown: financial detail (cont.)⁽¹⁾



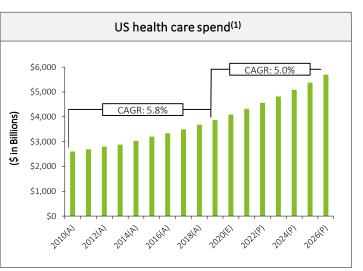
				LTM			EV/LTM	
		Enterprise value (\$MM)	Three-year revenue CAGR	Revenue (\$MM)	EBITDA (\$MM)	EBITDA margin	Revenue	EBITDA
	Healthcare Technology (10)							
	Veeva Systems Inc. (NYSE:VEEV)	\$35,646.7	27.0 %	\$1,196.4	\$327.8	27.4 %	29.8 x	NM x
	Cerner Corporation (NasdaqGS:CERN)	22,941.4	5.6	5,714.5	1,168.9	20.5	4.0	19.6
	HealthEquity, Inc. (NasdaqGS:HQY)	5,326.5	49.6	635.0	187.4	29.5	8.4	28.4
	Inovalon Holdings, Inc. (NasdaqGS:INOV)	3,927.8	14.5	651.1	181.6	27.9	6.0	21.6
	HMS Holdings Corp. (NasdaqGS:HMSY) Omnicell, Inc. (NasdaqGS:OMCL)	3,018.5 2,768.9	10.3 11.3	649.9 924.2	141.0 115.2	21.7 12.5	4.6 3.0	21.4 24.0
	Allscripts Healthcare Solutions, Inc. (NasdagGS:MDRX)	2,142.3	2.8	1,756.3	84.2	4.8	1.2	25.4
	National Research Corporation (NasdaqGS:NRC)	1,508.3	5.3	130.4	49.0	37.6	11.6	30.8
	NextGen Healthcare, Inc. (NasdaqGS:NXGN)	786.8	2.0	540.2	31.6	5.8	1.5	24.9
	Computer Programs and Systems, Inc. (NasdaqGS:CPSI)	443.5	1.7	275.3	34.0	12.4	1.6	13.0
	Median		8.0 %			21.1 %	4.3 x	24.0 x
	Telehealth (1)							
	Teladoc Health, Inc. (NYSE:TDOC)	\$16,244.2	63.3 %	\$605.5	(\$24.6)	NA %	26.8 x	NA x
	Median		63.3 %			NA %	26.8 x	NA x
	Biotechnology (6)							
	AbbVie Inc. (NYSE:ABBV)	\$202,041.2	9.1 %	\$34,057.0	\$16,038.0	47.1 %	5.9 x	12.6 x
	Amgen Inc. (NasdaqGS:AMGN)	173,956.7	1.5	23,966.0	12,041.0	50.2	7.3	14.4
	Gilead Sciences, Inc. (NasdaqGS:GILD) Regeneron Pharmaceuticals, Inc. (NasdaqGS:REGN)	99,208.2 60,915.1	(7.9) 18.7	22,716.0	6,646.0	29.3 32.2	4.4 7.3	14.9 22.7
	Biogen Inc. (NasdagGS:BIIB)	48,122.4	7.7	8,319.0 14,422.4	2,680.5 7,998.9	32.2 55.5	3.3	6.0
	Alexion Pharmaceuticals, Inc. (NasdaqGS:ALXN)	24,658.5	17.6	5,295.5	2,729.9	51.6	4.7	9.0
	Median		8.4 %			48.7 %	5.3 x	13.5 x
	Contract Research and Manufacturing (7)							
	IQVIA Holdings Inc. (NYSE:IQV)	\$40,276.5	19.0 %	\$11,158.0	\$1,887.0	16.9 %	3.6 x	21.3 x
	West Pharmaceutical Services, Inc. (NYSE:WST)	17,685.9	7.1	1,887.9	412.1	21.8	9.4	NM
	Charles River Laboratories International, Inc. (NYSE:CRL)	11,594.2	15.4	2,723.7	599.9	22.0	4.3	19.3
	ICON Public Limited Company (NasdaqGS:ICLR)	9,753.9	18.8	2,846.1	500.1	17.6	3.4	19.5
	Syneos Health, Inc. (NasdaqGS:SYNH)	9,253.7	65.9	4,720.2	585.9	12.4	2.0	15.8
	PRA Health Sciences, Inc. (NasdaqGS:PRAH)	7,715.5	22.6	3,127.9	471.3	15.1	2.5	16.4
	Medpace Holdings, Inc. (NasdaqGS:MEDP) Median	3,605.4	33.3 19.0 %	891.1	156.7	17.6 17.6 %	4.0 3.6 x	23.0 19.4 x
	Pharmaceuticals (4)	\$239,675.1	(1.2) %	¢E0.660.0	######	40.5 %	4.7 x	117 ×
	Pfizer Inc. (NYSE:PFE) Merck & Co., Inc. (NYSE:MRK)	220,968.6	6.4	\$50,660.0 48,081.0	19,058.0	39.6	4.7 x 4.6	11.7 x 11.6
	Eli Lilly and Company (NYSE:LLY)	165,402.1	2.3	23,087.1	7,634.9	33.1	7.2	21.7
	Bristol-Myers Squibb Company (NYSE:BMY)	163,430.8	15.8	31,006.0	11,580.0	37.3	5.3	14.1
	Median		4.3 %			38.5 %	5.0 x	12.9 x
	Tools and Services (8)							
	Abbott Laboratories (NYSE:ABT)	\$185,120.7	10.0 %	\$31,444.0	\$7,546.0	24.0 %	5.9 x	24.5 x
	Thermo Fisher Scientific Inc. (NYSE:TMO)	172,004.7	11.0	25,647.0	6,561.0	25.6	6.7	26.2
1	Becton, Dickinson and Company (NYSE:BDX)	97,662.5	12.2	17,414.0	5,174.0	29.7	5.6	18.9
	Illumina, Inc. (NasdaqGS:ILMN) Agilent Technologies, Inc. (NYSE:A)	53,815.4 30,026.1	13.6 6.6	3,556.0	1,198.0	33.7	15.1	NM
	Agilent Technologies, Inc. (NYSE:A) Bio-Rad Laboratories, Inc. (NYSE:BIO)	14,494.8	3.6	5,236.0 2,329.3	1,294.0 402.5	24.7 17.3	5.7 6.2	23.2 NM
	PerkinElmer, Inc. (NYSE:PKI)	14,139.3	10.6	2,887.3	610.7	21.2	4.9	23.2
	Waters Corporation (NYSE:WAT)	15,463.7	2.5	2,357.7	792.1	33.6	6.6	19.5
	Median		10.3 %			25.1 %	6.1 x	23.2 x
	Commercial Plans (5)							
	UnitedHealth Group Incorporated (NYSE:UNH)	######	8.8 %	\$247,811.0	\$26,492.0	10.7 %	1.3 x	11.9 x
	Cigna Corporation (NYSE:CI)	99,061.6	56.5	154,168.0	11,366.0	7.4	0.6	8.7
	Anthem, Inc. (NYSE:ANTM)	84,342.3	7.8	109,167.0	7,429.0	6.8	0.8	11.4
	Humana Inc. (NYSE:HUM)	54,409.1	7.6	67,716.0	3,707.0	5.5	0.8	14.7
	Magellan Health, Inc. (NasdaqGS:MGLN) Median	2,394.2	12.8 8.8 %	7,214.2	213.3	3.0 6.8 %	0.3 0.8 x	11.2 11.4 x
			0.0 //			5.0 70	J.U X	11.4 X
	Government Plans (2)	+ 47 202 0	22 E . **	+ 70 4 6 6 6	+0 + 6 0 0			140 1
	Government Plans (2) Centene Corporation (NYSE:CNC)	\$47,202.9	22.5 %	\$78,100.0	\$3,168.0	4.1 %	0.6 x	14.9 x
	Government Plans (2) Centene Corporation (NYSE:CNC) Molina Healthcare, Inc. (NYSE:MOH)	\$47,202.9 10,389.5	(1.7)	\$78,100.0 16,692.0	\$3,168.0 1,095.0	6.6	0.6	9.5
	Government Plans (2) Centene Corporation (NYSE:CNC) Molina Healthcare, Inc. (NYSE:MOH) Median							
	Government Plans (2) Centene Corporation (NYSE:CNC) Molina Healthcare, Inc. (NYSE:MOH)		(1.7)			6.6	0.6	9.5

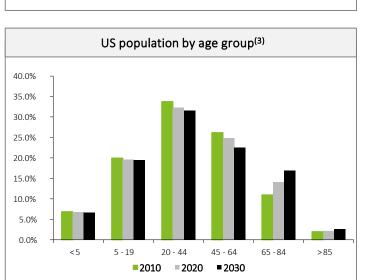
LSHC sector breakdown: financial detail (cont.)⁽¹⁾

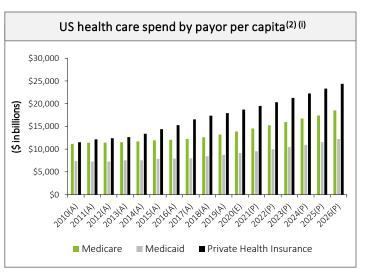


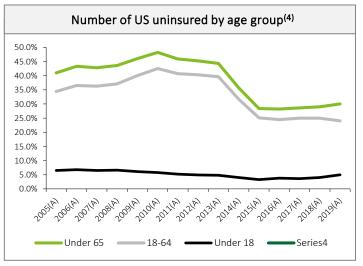
				LTM	LTM		//LTM
	Enterprise value (\$MM)	Three-year revenue CAGR	Revenue (\$MM)	EBITDA (\$MM)	EBITDA margin	Revenue	EBITDA
Retail Pharmacy (3)							
CVS Health Corporation (NYSE:CVS)	\$164,553.8	13.4 %	\$260,961.0	\$16,805.0	6.4 %	0.6 x	9.8 x
Walgreens Boots Alliance, Inc. (NasdagGS:WBA)	77,280.1	5.9	138,745.0	5,016.0	3.6	0.6	15.4
Rite Aid Corporation (NYSE:RAD)	7,118.3	3.8	22,583.2	628.0	2.8	0.3	11.3
Median	,	5.9 %			3.6 %	0.6 x	11.3 x
Healthcare Staffing (3)							
AMN Healthcare Services, Inc. (NYSE:AMN)	\$3,307.5	5.9 %	\$2,292.1	\$242.7	10.6 %	1.4 x	13.6 x
	4,657.3	17.1	3,990.7	413.6	10.4	1.2	11.3
Cross Country Healthcare, Inc. (NasdagGS:CCRN)	317.2	(0.3)	837.1	21.3	2.5	0.4	14.9
Median	017.12	5.9 %	-	-	10.4 %	1.2 x	13.6 x
Physician Practice Management (1) MEDNAX, Inc. (NYSE:MD)	\$3,363.3	2,4	\$3,508.3	\$448.0	12.8 %	1.0 x	7.5 x
Median	\$2,202.2	2.4	\$3,500.5	3440.0	12.8 %	1.0 x	7.5 x
riculati		2.4 %			12.0 %	1.0 X	7.5 X
Medical Devices and Products (16)							
Johnson & Johnson (NYSE:JNJ)	\$402,772.2	3.5 %	\$80,503.0	\$27,271.0	33.9 %	5.0 x	14.8 x
Medtronic plc (NYSE:MDT)	143,220.4	(0.9)	28,913.0	7,806.0	27.0	5.0	18.3
Danaher Corporation (NYSE:DHR)	155,956.3	1.7	18,034.0	4,458.6	24.7	8.6	35.0
Stryker Corporation (NYSE:SYK)	76,895.9	8.3	14,956.0	4,159.0	27.8	5.1	18.5
Boston Scientific Corporation (NYSE: BSX)	62,057.6	7.9	10,785.0	2,673.0	24.8	5.8	23.2
Baxter International Inc. (NYSE:BAX)	46,797.2	3.9	11,526.0	2,831.0	24.6	4.1	16.5
Edwards Lifesciences Corporation (NYSE:EW)	44,167.0	12.5	4,483.7	1,392.6	31.1	9.9	31.7
Zimmer Biomet Holdings, Inc. (NYSE:ZBH)	34,225.5	0.2	7,790.5	2,311.1	29.7	4.4	14.8
ResMed Inc. (NYSE:RMD)	29,483.0	12.5	2,891.6	916.4	31.7	10.2	32.2
Teleflex Incorporated (NYSE:TFX)	19,232.2	10.6	2,612.4	724.4	27.7	7.4	26.5
Hologic, Inc. (NasdaqGS:HOLX)	18,371.5	4.7	3,324.8	1,036.7	31.2	5.5	17.7
STERIS plc (NYSE:STE)	14,310.7	5.1	3,030.9	745.6	24.6	4.7	19.2
Varian Medical Systems, Inc. (NYSE:VAR)	11,436.9	7.8	3,328.1	579.5	17.4	3.4	19.7
DENTSPLY SIRONA Inc. (NasdaqGS:XRAY)	11,066.8	0.7	3,957.3	851.4	21.5	2.8	13.0
Hill-Rom Holdings, Inc. (NYSE:HRC)	9,317.6	2.9	2,917.8	558.5	19.1	3.2	16.7
Integer Holdings Corporation (NYSE:ITGR)	3,187.7	(1.3)	1,271.8	248.6	19.5	2.5	12.8
Median		4.3 %			25.9 %	5.0 x	18.4 x
Medical Supplies Distribution (6)							
McKesson Corporation (NYSE:MCK)	\$30,268.7	5.2 %	\$231,051.0	\$3,763.0	1.6 %	0.1 x	8.0 x
AmerisourceBergen Corporation (NYSE:ABC)	21,876.8	7.5	186,159.4	2,273.2	1.2	0.1	9.6
Cardinal Health, Inc. (NYSE:CAH)	20,728.9	6.2	153,586.0	2,751.0	1.8	0.1	7.5
Henry Schein, Inc. (NasdaqGS:HSIC)	10,210.9	(5.1)	10,054.4	928.2	9.2	1.0	11.0
Patterson Companies, Inc. (NasdaqGS:PDCO)	2,939.4	(0.6)	5,490.0	268.3	4.9	0.5	11.0
McKesson Corporation (NYSE:MCK) AmerisourceBergen Corporation (NYSE:ABC) Cardinal Health, Inc. (NYSE:CAH) Henry Schein, Inc. (NasdaqGS:HSIC) Patterson Companies, Inc. (NasdaqGS:PDCO) Owens & Minor, Inc. (NYSE:OMI)	2,098.6	(2.2)	8,982.8	181.5	2.0	0.2	11.6
Median	1	2.3 %	,		1.9 %	0.2 x	10.3 x

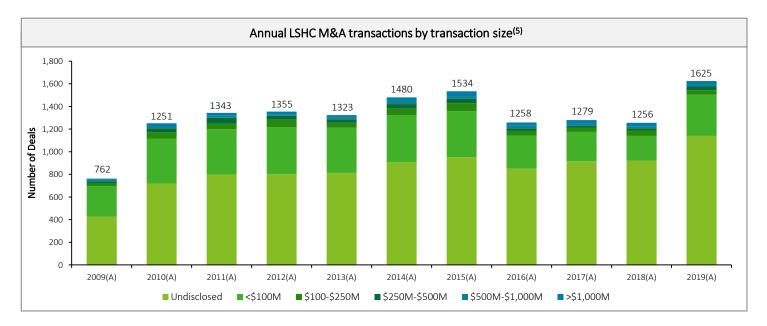
LSHC sector data











Note: i) CAGR listed represents total Medicare, Medicaid and Private Health Insurance.

Copyright © 2020 Deloitte Development LLC. All rights reserved.



Page 2:

- 1. Shah, Sonal. "Race to develop COVID-19 vaccines/treatments could transform the R&D process in biopharma." Deloitte Health Forward Blog, May 7, 2020.
- 2. Reh, Greg. "Coalitions and collaborations are driving COVID-19 tests, treatments, and vaccines." Deloitte Health Forward Blog, June 23, 2020.

Page 3:

- 1. S&P Capital IQ. https://www.capitaliq.com, accessed July 12, 2020. Data as of June 30, 2020.
- 2. Ibid.

Page 4:

1. S&P Capital IQ. https://www.capitaliq.com, accessed July 12, 2020. Data as of June 30, 2020.

Page 5:

1. S&P Capital IQ. https://www.capitaliq.com, accessed July 12, 2020. Data as of June 30, 2020.

Page 6:

1. S&P Capital IQ. https://www.capitaliq.com, accessed July 12, 2020. Data as of June 30, 2020.

Page 7:

1. S&P Capital IQ. https://www.capitaliq.com, accessed July 12, 2020. Data as of June 30, 2020.

Page 8:

- 1. Centers for Medicare & Medicaid, Office of the Actuary. "National Health Expenditures and Selected Economic Indicators," 2020.
- 2. Ibid.
- 3. US Census Bureau, Current Population Survey, Annual Social and Economic

Supplement. "Population by Age and Sex," accessed April 8, 2020.

- 4. US Department of Health and Human Services. "Early Release of Selected Estimates Based on Data From the 2018 National Health Interview Survey," accessed June 30, 2020.
- 5. S&P Capital IQ. https://www.capitaliq.com, accessed June 30, 2020. Data as of December 31, 2019.

DCF provides deal execution and lead financial advisory services to large corporate, middle market, private equity and venture capital firms. DCF and its affiliates maintain a presence in key US financial centers.

For additional information or to find out more about how DCF can assist the deal initiation and execution process, please contact one of our DCF managing directors:

Phil Colaco, CEO philcolaco@deloitte.com +1 704 333 0533

Keith Adams keadams@deloitte.com +1 404 631 3455

Eric Andreozzi eandreozzi@deloitte.com +1 704 333 0518

Tony Blanchard anblanchard@deloitte.com +1 313 396 3738

Simon Gisby sgisby@deloitte.com +1 212 436 2495 John Deering jdeering@deloitte.com +1 704 333 0574

Lorin DeMordaunt Idemordaunt@deloitte.com +1 704 333 0591

Will Frame wframe@deloitte.com +1 312 486 4458

Lou Paone lpaone@deloitte.com +1 704 731 7202

Garett Poston gposton@deloitte.com +1 213 593 4544 Jamie Lewin jlewin@deloitte.com +1 214 840 7057

James Miller jamesmiller5@deloitte.com +1 704 731 8230

Byron Nelson bynelson@deloitte.com +1 469 417 2462

Hector Calzada hcalzada@deloitte.com +1 404 631 3015

Matt Preece mpreece@deloitte.com +1 704 731 7186 Justin Silber jsilber@deloitte.com +1 404 942 6960

Tom Spivey <u>tspivey@deloitte.com</u> +1 214 840 7014

Doug Bolt dbolt@deloitte.com +1 704 731 7219

Bill Kerkam wkerkam@deloitte.com +1 980 312 3613

Deloitte Corporate Finance Business Development Group:

Brad Heston Senior Vice President bheston@deloitte.com +1 404 631 3839

www.investmentbanking.deloitte.com

John Lindsey Senior Vice President jlindsey@deloitte.com +1 469 417 2147

Bill Pucci Senior Vice President wpucci@deloitte.com +1 973 602 4542

Copyright © 2020 Deloitte Development LLC. All rights reserved.



This newsletter is a periodic compilation of certain completed and announced merger and acquisition activity. Information contained in this newsletter should not be construed as a recommendation to sell or a recommendation to buy any security. Any reference to or omission of any reference to any company in this newsletter shall not be construed as a recommendation to sell, buy or take any other action with respect to any security of any such company. We are not soliciting any action with respect to any security or company based on this newsletter. This newsletter is published solely for the general information of clients and friends of Deloitte Corporate Finance LLC. It does not take into account the particular investment objectives, financial situation, or needs of individual recipients. Certain transactions, including those involving early stage companies, give rise to substantial risk and are not suitable for all investors. This newsletter is based on information that we consider reliable, but we do not represent that it is accurate or complete, and it should not be relied upon as such. Prediction of future events is inherently subject to both known risks, uncertainties and other factors that may cause actual results to vary materially. We are under no obligation to update the information contained in this newsletter, may from time to time have "long" and "short" positions in, and buy or sell, the securities, or derivatives (including options) thereof, of companies mentioned herein. The companies mentioned in this newsletter may be: (i) investment banking clients of Deloitte Corporate Finance LLC; (ii) clients of Deloitte Finance LLC; or (ii) clients of Deloitte any for mention or discussion in this newsletter is wholly unrelated to any audit or other services that Deloitte Corporate Finance LLC may provide or to any audit services or any services that any of its affiliates or related entities may provide to such company. No part of this newsletter may be copied or duplicated in any form by any means, or red

About Deloitte

Deloitte Corporate Finance LLC (DCF), a broker-dealer registered with the US Securities and Exchange Commission (SEC) and member of the <u>Financial Industry</u> <u>Regulatory Authority (FINRA)</u> and the <u>Securities Investor Protection Corporation (SIPC)</u>, is an indirect wholly-owned subsidiary of Deloitte Financial Advisory Services LLP and affiliate of Deloitte Transactions and Business Analytics LLP. Investment banking or other services that would require registration as a broker-dealer with the SEC and membership in FINRA would be provided exclusively by DCF. For more information, visit <u>www.investmentbanking.deloitte.com</u>. Please see <u>www.deloitte.com/us/about</u> for a detailed description of the legal structure of Deloitte LLP and its subsidiaries. Certain services may not be available to attest clients under the rules and regulations of public accounting.

Copyright © 2020 Deloitte Development LLC. All rights reserved.